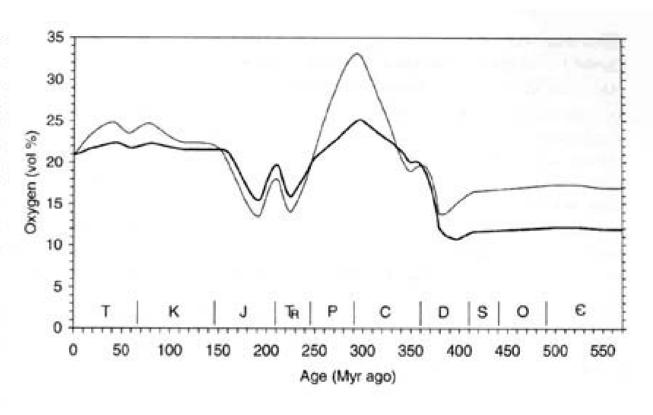
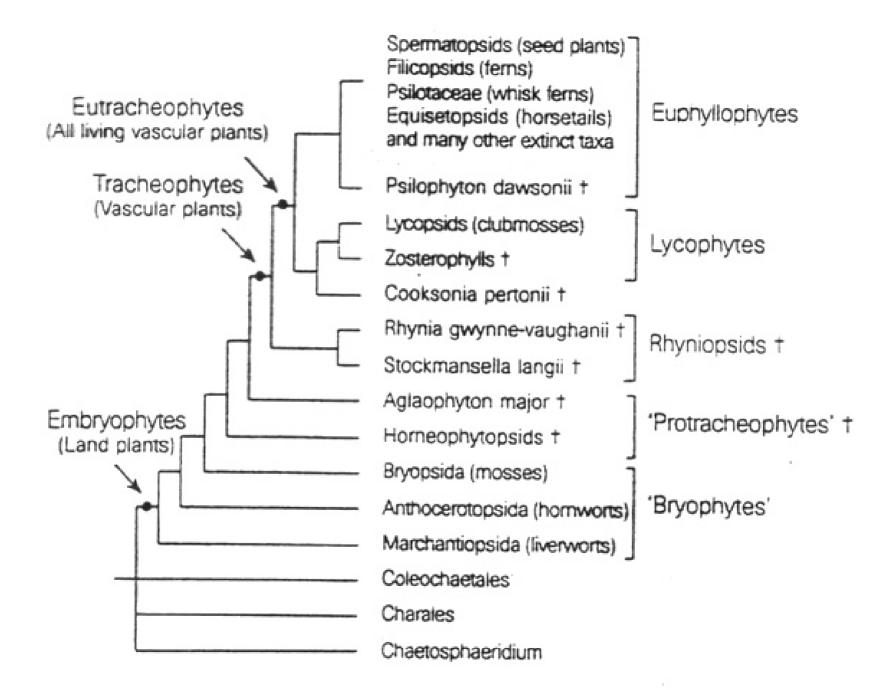
Fig. 4 Predicted atmospheric oxygen over Phanerozoic time (the last 570 My), based on Berner & Canfield's (1989) massbalance model and forcing data. The feint line (control run) is an attempt to reproduce their results. The effect of plants on phosphorus weathering and resulting negative feedback on oxygen (Fig. 3) were then added to the model as described in the appendix. Plants are assumed to have begun to affect phosphorus weathering 400 Ma and to have doubled its rate by 360 Ma ( $\alpha = 2$ ). From then on half of the phosphorus weathering flux is affected by vegetation. The bold line shows the revised oxygen predictions. The different geological periods are indicated: Cambrian (€), Ordovician (O), Silurian (S), Devonian (D), Carboniferous (C), Permian (P), Triassic (TR), Jurassic (J), Cretaceous (K), Tertiary (T).



**Proterozoic** (1.2 Ga): cyanobacteria, green algae? **Ordovician** (450 Ma): embryophytes: evidence of structural complexity (weathering rate), spores. Silurian (420-400 Ma): embryophytes: evidence of the tracheids, cuticle, stomata, intercellular gas spaces, sporangia of vascular plants: lycophytes, rhyniophytes.



Devonian (Mid: 370 Ma)

Embryophytes: vascular plant sporophytes with secondary thickening (i.e. woody), up to 3 m tall, with 'roots' (or their equivalents) going 1 m into rock/soil.

Devonian (Late: 350 Ma)

Embryophytes: vascular plant sporophytes with secondary thickening (i.e. woody), up to 18 m tall, with 'roots' going several m into rock/soil. **Archaeopteris** (Progymnospermopsida) the first 'modern' tree. (Not to be confused with

Archaeopteryx).






Figure 12.14 Suggested reconstruction of Archaeopteris. (From Beck, 1962).

# What were the Constraints on the Earliest Photolithotrophs on Land?

#### Implicit comparison with marine/freshwater biota:

- (1) Water vapour loss during CO<sub>2</sub> uptake from atmosphere.
- (2) Increased incident UV flux
- (3) Greater short-term extent of temperature changes.

All shared to some extent by relatives in marine intertidal (but covered by high tide: need not photosynthesize when emersed), small bodies of freshwater.

Atmosphere as only source of  $CO_2$  the dominant unique problem.

Cyanobacteria, green algae, earliest embryophytes on land were:

**Poikilohydric**, i.e. unable to control water loss to atmosphere; path for water vapour loss to atmosphere necessary if  $CO_2$  is to be fixed;

**Desiccation-tolerant**, otherwise could not survive on land without continuous rain/occult precipitation.

Both traits inherited from marine intertidal/shallow freshwater ancestors.

Later embryophytes (Late Silurian: 400 Ma) at pteridophyte grade of organisation were **homoiohydric**, i.e. able to control water loss to atmosphere.

When water is <u>available</u> in soil, plant loses water vapour at atmosphere while taking up  $CO_2$  (driving force and pathway for water vapour loss).

When water is <u>not available</u> in soil in sufficient amounts to satisfy evaporative demand of atmosphere, water vapour loss is restricted, so plant stays hydrated (at least for a while) but does not fix atmosphere  $CO_2$ .

#### Homoiohydric requirements include

Cuticle

Stomata

Intercelluar gas spaces

Xylem (or its functional equivalent)

Roots (or their functional equivalent)

**Homoiohydry** permits plants to grow in habitats with discontinuous water supply <u>without</u> being desiccation-tolerant in their vegetative state.

Vegetative desiccation toleration ('resurrection plant' habit) rare in extant tracheophyte sporophytes (commonest in pteridophyte grade; absent in conifers; very rare in dicotyledons.

## **Vegetative desiccation intolerance**

Absent (for whatever reason) in plants more than 1m tall, so homoiohydry was <u>essential</u> for development of a land flora containing plants 1-100m high.

Genes for desiccation tolerance very widespread: Function in spores, seeds of many homoiohydric plants. **Homoiohydric characteristics** permitted evolution of multilayered photosynthetic canopy by a plant with external area amplification ('leaves') and internal area amplification (intercellular gas spaces).

These two characteristics are <u>not</u> combined in any extant Poikilohydric plants (gametophytes or sporophytes).

*Polytrichum, Dawsonia* gametophytes: Many layers of unistratose leaves and xylem-like water conducting tissue (hydrome) and cuticle.

*Marchantia* gametophytes: thallus with spores, intercellular gas spaces.

### **Costs of Homoiohydry**

Xylem + cuticle + stomata + intercellular spaces comprise <u>at least</u> 8% of the dry matter of even the smallest homoiohydric organism (e.g., an *Arabidopsis* seedling).

Larger fraction of dry matter of larger homoiohydric organisms (e.g. trees) taken up by homoiohydric apparatus, mainly xylem (but difficult to tease out conducting from mechanical roles).

## **Costs of Vegetative Desiccation Tolerance**

Desiccation tolerance found in most poikilohydric truly plants (i.e., those in environments without a continuous supply of water on substrate surface). Costs (if any) not well-defined. Genes related to desiccation tolerance of propagules widespread in vascular plants.

**Benefits of Homoiohydry** (apart from regulated water content) Productivity of 'best-performing' homoiohydric plants greatly exceeds that of 'best-performing' terrestial poikilohydric plants when both are grown under optimal conditions in today's atmosphere. Tendency for plants to grow taller (resources and habitat stability permitting) in relation to

(1) Light interception

(2) Spore dispersal into turbulent air

## How did the Early Terrestial Vascular Plants Modify the Global Environment?

### **CO<sub>2</sub> Drawdown:**

10-fold in atmospheric  $CO_2$  the Devonian.

- (1) Conversion of atmospheric  $CO_2$  to organic C on land surface. Not major cause of drawdown: quantity and (especially) lifetime.
- (2) Weathering of silicates. Exploitation of little-weathered surfaces by vascular plants with deeper roots; (some weathering by pre-vascular land biota meant that vascular plants were not necessarily moving onto pure rock).

Weathering of silicates removes  $CO_2$  from atmosphere; Increases alkalinity of surface ocean (until precipitated as  $CaCO_3/MgCO_3$ ).

Weathering of CaCO<sub>3</sub>, MgCO<sub>3</sub> from land surface consumes CO<sub>2</sub>: CaCO<sub>3</sub> + CO<sub>2</sub> + H<sub>2</sub>O  $\rightarrow$  Ca<sup>2+</sup> 2HCO<sub>3</sub><sup>-</sup>

but the CO<sub>2</sub> is re-released upon CaCO<sub>3</sub> precipitation in the ocean: Ca<sup>2+</sup> 2HCO<sub>3</sub><sup>-</sup>  $\rightarrow$  CaCO<sub>3</sub> + CO<sub>2</sub> + H<sub>2</sub>O

## **Plant Nutrient Supply**

Weathering and soil development release plant nutrients such as  $K^+$ ,  $H_2PO_4^-$ ,  $SO_4^{2-}$ ,  $Ca^{2+}$ ,  $Mg^{2+}$  from rocks; some release of (chelated) Fe<sup>3+</sup>.

No N made available; more of the other nutrients, more biomass, larger shortfall of N supply from lightning as  $NO_x$ . Selection for more  $N_2$  fixation by free-living and (?) symbiotic organisms (no evidence from fossils till Triassic).

## Hydrological Cycle

Vegetation cover, soil, moderate run-ff by adding 'capacitance' and 'resistance'. Increase water vapour loss from land surface by keeping water in soil, providing conduits to an evaporating surface which absorbs solar energy and provides latent heat of evaporation in the form of plants.

### CO<sub>2</sub> drawdown

Increased water cost of photosynthetic  $CO_2$  acquisition from atmosphere as  $CO_2$  content of atmosphere decreased. Potential photosynthetic rate on plant area basis maintained by increase in stomatal density from Silurian/Early Devonian to late Devonian/Carboniferous (Chaloner, McElwain, Berrling).

## TODAY

|                      | Net Primary<br>Productivity<br>(Pmol C y <sup>-1</sup> ) | Total Habitat<br>Area (m <sup>2</sup> ) |
|----------------------|--|---|
| Biota                |  |   |
| Marine Phytoplankton | 4  | 370.1012                                |
| Terrestrial          | 5  | $150.10^{12}$                           |

- Probably photosynthetic primary producers on land from 1.2 Ga; significant fraction of present-day primary productivity by 450Ma; plants more than 1 m high by 410 Ma.
- (2) Earliest primary producers on land were cyanobacteria and green algae; embryophytes evolved from Charophycean green algae by 440 Ma; vascular plants by 420 Ma.
- (3) Constraints of life on land were evaporative water loss from plants obtaining  $CO_2$  from atmosphere, increased variability of temperature, increased UV. All three faced to some extent by earlier photolithotrophs in the marine intertidal and in small bodies of freshwater.
- (4) Earliest land photosynthesizers faced the CO2/water/problem by poikilohydry/desiccation tolerance; later, larger dominant photosynthesizers homoiohydric/desiccation intolerant. Costs and benefits of homoiohydry.

- (5) Early vascular plants modified global environment by CO<sub>2</sub> drawdown (mainly by weathering); changed hydrology and increased nutrient availability on land.
- (6) CO<sub>2</sub> drawdown led to increased water cost of growth (helped increased water storage in soil), increased stomatal density (maintain productivity), evolution of planar photosynthetic structures, vegetative, abscission, recycling of nutrients.
  (7) Marine global productivity equalled by terrestrial in Caroniferous?

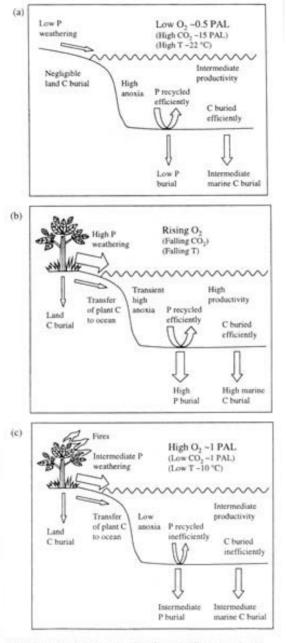


Fig. 2 Postulated changes in phosphorus cycling, organic carbon burial and atmospheric oxygen resulting from the rise of land plants: (a) preplant state, (b) transient behaviour, and (c) new state with plants. (PAL, present atmospheric level in atm.) Changes in atmospheric CO<sub>2</sub> and temperature are those predicted by Berner (1994).

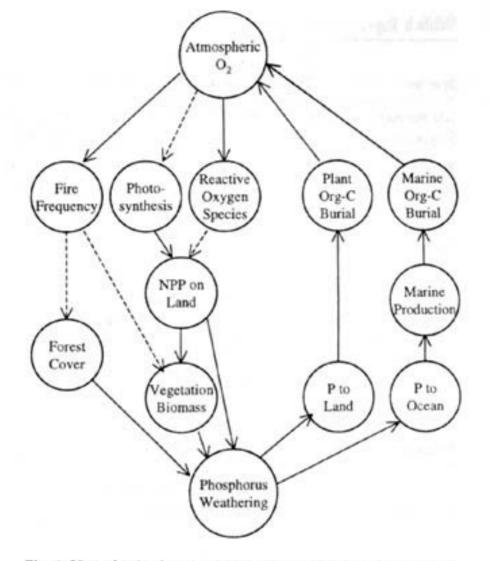
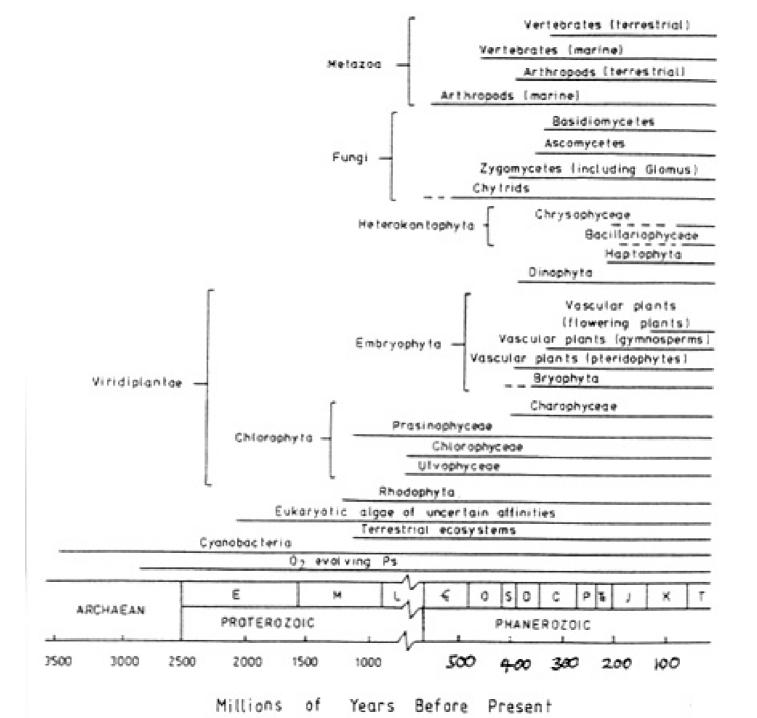
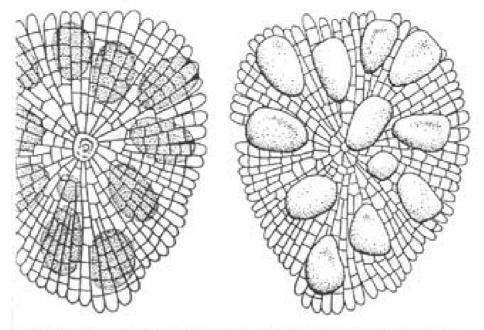



Fig. 3 Hypothesized oxygen regulator involving land plants and their amplification effect on phosphorus weathering (H8). Bold arrows indicate a direct relationship (e.g. increasing O<sub>2</sub> increases fire frequency). Dashed arrows indicate an inverse relationship (e.g. increasing fire frequency decreases forest cover). Negative feedback loops, which have an odd number of inverse relationships, can be traced around the diagram.



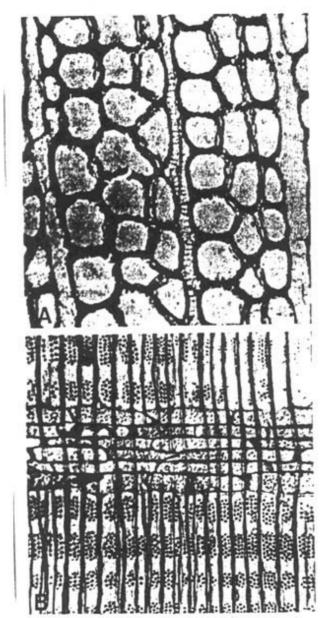


.17 Suggested reconstruction of Parka decipient showing upper (right) and lower surfaces.



-6. Coleochaete orbicularis illustrates radially organized, thalloid morphology is also characteristic of C. scutara. These species somewhat resemble early, radially red stages in development of gametophytes of the primitive moss Sphagnum.

Figure 21.4. A. Highly magnified transverse section secondary wood of *Callixylon newberryi* showing ray tracheids (rt). B. Radial section, secondary wood of *C. newberryi* showing grouped pitting. A,B: Upper Devonian. (A,B from Beck, 1970.)



Taxonomic distribution of tolerance of desiccation in the vegetative state in extant plants. All plants but those indicated as HOMOIOHYDRIC are polkilohydric.

| Tolerance of<br>desiccation in the<br>vegetative state   | Aquatic plants  | Ectohydric<br>terrestrial plants   | Endohydric terrestrial<br>plants  |
|--|---|--|---|
| Intolerant   | Many algae (primarily<br>aquatic plants) and<br>pteridophytes<br>(secondarily aquatic<br>plants) which<br>normally live fully<br>submerged. | Many bryophyte<br>and pteridophyte<br>gametophytes of<br>moist habitats;<br>many bryophyte<br>sporophytes.   | Almost all sporophytes<br>of vascular plants<br>(except resurrection<br>plants listed below)<br>[HOMOIOHYDRIC].<br>Some bryophyte<br>gametophytes (?) |
| Tolerant Many algae which are<br>regularly exposed to<br>air (intertidal; shallow<br>stream; vemal pools)<br>(e.g. Pelvetia spp.;<br>Chantransia phase of<br>Batrachospermales). |   | Most lichens;<br>many bryophytes. Sporophytes of a s<br>fraction of vascular<br>plants 'resurrection<br>plants', all less than<br>metre or so in heig<br>(~10% of species of<br>pteridophytes, 0.1%<br>monocotyledons,<br>0.01% of dicotyles<br>0% of gymnosper<br>HOMOOHYDR |   |

#### Definitions

Desiccation-intolerant: killed if the water content of the organism equilibrates with 'dry' air (<70% relative humidity, equivalent to about -48 MPa water potential).

Desiccation-tolerant: able to <u>survive</u> equilibration of the water content of the organism with 'dry' air; very few plants (some green algae and green algal lichens) can grow under such conditions.

Ectohydric: water supply to the transpiring surface via mass flow over the outside of a terrestrial plant.

Endohydric: water supply to the transpiring surface via the inside of a terrestrial plant, involving mass flow in the lumina of dead hydrome (bryophytes) or xylem (tracheophytes) cells.


Homoiohydric: able to regulate water content (to varying extents in different plants) independently of supply from soil and 'evaporative demand' of the atmosphere.

Poikilohydric: water energy status (and hence water content) of the plant tracking with varying delays) that of the environment.

#### Upper leaf surface of the moss Dawsonia superba Grev.

This most is unusual in having leaves many cells thick. The comparatively complex leal anatomy is very similar to *Polytechum*, which is illustrated in many tests. There is a large lower epiderms and internal to this are several layers of cells, including groups of small thick-walled ones. The upper part of the leaf compress a layer of large cells from which arise plates of cells. These plates of phonosynthetic tissue extend along the length of the upper surface. Each plate is one cell wide and up to six cells high. The plates are shown in surface view in Plate 40. Air is able to diffuse finally between the places and such an arrangement of phonosynthetic tissue is somewhat analogous to that of *Marchanola* (Plate 32).

Plate 41 shows a closer view of part of three plates. The surfaces are obvered with flakes of wax, which conceal the boundaries between the cells along the surface of each plate. To our knowledge, this is the first reptiet of surface was deposits on the feal of a moss. We observed similar was deposits on leaves of *Polytrichum jumpernium*. Hedw. The families Polytrichacese and Dawsoniacese have many features in common, including the same chromosome number of n = 7 (Watson, 1971).



41

X 900

Plate 40

#### PHOTOSYNTHETIC RATES ON A GROUND AREA BASIS FOR EXTANT O: EVOLVERS

Rates apply to 35Pa CO2 and optimal hydration, light and temperate conditions.

| Organism (and phase of<br>life cycle and organ when<br>appropriate)                | Net photosynthetic ra<br>(µmol CO <sub>2</sub> m <sup>-2</sup> s <sup>-1</sup> ) | te  |  |
|--|--|---|--|
| Mat of filamentous cyanobacteria   | 0.9  |   |  |
| Cryptoendolithic crust of unicellular<br>cyanobacteria and unicellular green algae | 1.1*   |   |  |
| Epiphytic green unicellular algae<br>(>1 layer of cells)                           | 3.8" }   | No organised<br>intercellular<br>gas spaces             |  |
| Epilithic green algae with a flat<br>unistratose thallus                           | 33*  | or multilayer<br>structure                              |  |
| Thalloid liverwort lacking intracellular<br>gas spaces (gametophyte)               | 0.8  |   |  |
| Moss shoot with ten layers of unistratose<br>leaves (gametophytes)                 | <20  | No intercellular<br>gas spaces:<br>multilayer structure |  |
| Thalloid liverwort with intercellular gas spaces<br>(gametophyte)                  | 3.6  | Intercellular gas<br>spaces: no                         |  |
| Crustose lichens with intercellular gas spaces                                     | 4.7* \$  | multilayer structure                                    |  |
| Fruticose lichens with intercellular gas spaces                                    | <15.1  |   |  |
| C; leaf with intercellular gas spaces (sporophyte)                                 | 348  | Intercellular gas<br>spaces <u>and</u>                  |  |
| C, leaf with intercellular gas spaces (sporophytes)                                | 518  | multilayer structure                                    |  |

organisms with 'CO2 pump'

others have purely diffusive CO2 entry

 organisms some of which have a 'CO<sub>2</sub> pump'
 usually several leaf layers, so whole plant rates may be twice or more these 'single leaf' values

1.0

From a table in Raven, J.A (1996). 'The early evolution of land plants: aquatic ancestors and atmospheric interactions'. Botanical Journal of Scotland 47, 151-175.

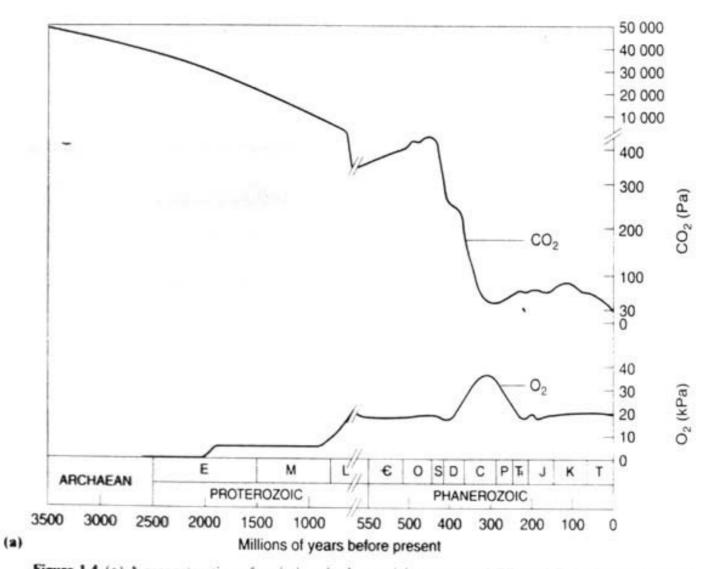


Figure 1.4 (a) A reconstruction of variations in the partial pressures of CO<sub>2</sub> and O<sub>2</sub> in the atmosphere through geological time using data from Berner (1990, 1993) and Berner and Canfield (1989) for the post-Cambrian epochs (i.e., the Phanerozoic ). The absolute values and timing for the evolution of oxygen are not constrained in the Proterozoic epoch.

#### DROSOPHILA EMBRYO

